

2010年度中期业绩推介

Interim Results Announcement 2010



Disclaimer

HIMINIMAN AND SELECTION OF THE SECOND SECOND

- This document has been prepared by China Railway Corporation Limited ("China Railway" or the "the Company") solely for use at the 2010 interim results announcement presentation. Copying or redistribution of this document to any person is strictly prohibited. The distribution of this document in other jurisdictions may be restricted by laws where it locates, and persons into whose possession it comes informing themselves about, and observing, any such restrictions. The information contained in this document has not been independently verified. No representation or warranty express or implied is made as to, and no reliance should be placed on, the fairness, accuracy, completeness or correctness of such information or opinions contained herein. The purpose of this document is not for complete or fully analysis made to the financial or trading position or prospect, and any person who will in possession of this document shall be aware that no reliance should be placed on the content contained herein. The information and opinions contained in this document are subject to change without notice. This presentation document is not intended to constitute an offer to, or a solicitation for offer to, sell, purchase, or subscribe the securities of the Company. The Company or any of their respective affiliates, advisors or representatives shall not have any liability whatsoever (in negligence or otherwise) for any loss howsoever arising from any use of this document or its contents or otherwise arising in connection with this document.
- This document may contain forward-looking statements that reflect risks and uncertainties. These forward-looking statements are generally expressed in forward-looking expressions, such as expectations, estimation, planning, projections, goals, the possibilities, probabilities or so on to reflect the actions that the Company expect to or may take in future or the results from these actions. You should not have excess reliance on these forward-looking statements, which are based on our own information and other source of information that we consider reliable. Our actual results may differ from these forward-looking statements which may lead to the fluctuation of the share price.



Management Representatives

SUN Patrick

Independent Non-executive Director

LI Jiansheng

Vice-president, CFO and General Legal Advisor

YU Tengqun

Secretary to the Board of Directors

TAM Chun Chung

Joint Company Secretary



Financial summary

Taking the opportunities arising from the government's increasing investment in infrastructure construction, our profitability has increased dramatically

RMB in millions (except EPS)	2010 1H	2009 1H	Change
Revenue	1,856.85	1,423.31	30.46%
EBITDA ¹	74.41	67.27	10.61%
Operating Profit	45.24	40.57	11.51%
Profit Attributable to Equity Holders of the Company	32.86	30.81	6.65%
Profit Attributable to Equity Holders of the Company – Net of Foreign Exchange Gains/Losses from Proceeds of H Share IPO ²	34.86	23.99	45.31%
EPS ³	RMB0.154	RMB0.145	6.65%

Notes: 1. EBITDA = operating profit + depreciation + amortization;

SELECTIVE PROPERTY

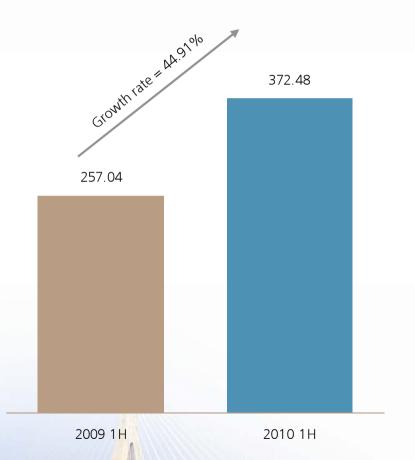
^{3.} EPS = profit attributable to equity holders of the Company / weighted average shares outstanding; No diluted EPS are presented as there are no potential dilutive ordinary shares outstanding during both periods

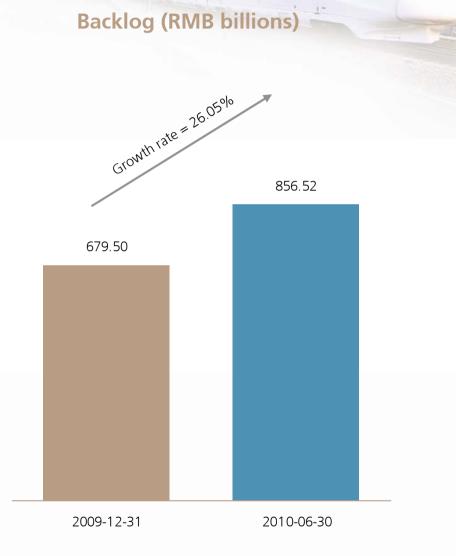


^{2.} Profit attributable to equity holders of the Company +/- Foreign exchanges losses/gains from proceeds of H share IPO

New contracts and backlog

New Contracts (RMB billions)







Infrastructure construction

Further consolidated the leading position in infrastructure construction industry by undertaking several key projects


Nanjing Dashengguan Bridge



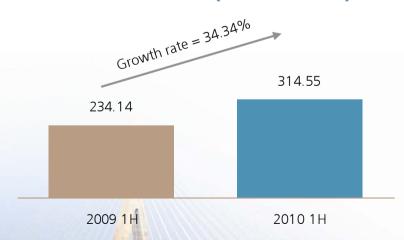
Xiamen Xiang'an Undersea Tunnel



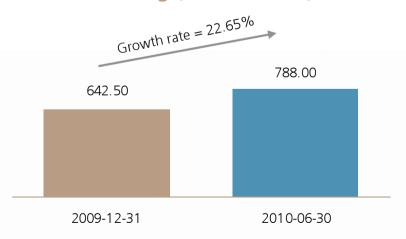
Shenzhen Metro Line 5



New Contracts (RMB billions)



Backlog (RMB billions)





Survey, design and consulting services

Further enhanced the integrated design capabilities and market competitiveness

Beijing-Shanghai High Speed Railway



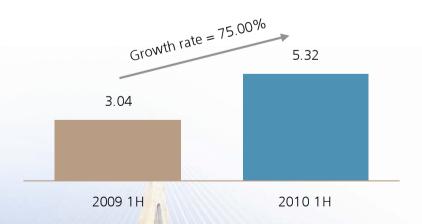
Shanghai Urban Railway



Tianxingzhou Yangtze River Bridge

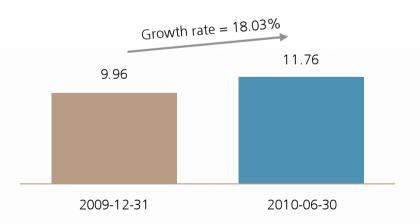


New Contracts (RMB billions)



THE TAXABLE TO TAXABLE TAXABLE TAXABLE TAXABLE TO TAXABLE TAXABLE TAXABLE TAXABLE TAXABLE TAXABLE TAXABLE TAXABL

Backlog (RMB billions)





Engineering equipment and component manufacturing

Promote the reallocation of resources within the segment through the newly built platform-"China Railway Science & Industry Group Corp."

Steel structures



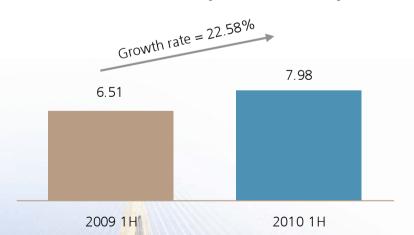
Turnouts



Tunnel boring machines

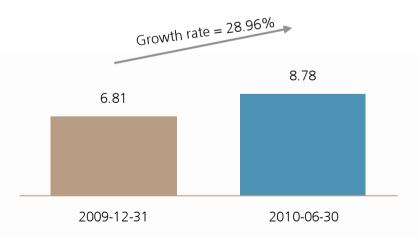


New Contracts (RMB billions)



AWAMMANAN SANANAN SANANAN SANANAN SANAN SANA

Backlog (RMB billions)





Property development

Further consolidated our property resources by relying on the business platform of "China Railway Real Estate"

Beijing Lijiang New Town



Qingdao International Trade Centre



Shenzhen Nuode International Residential area



- Captured the market opportunities, devoted more resources on project development to expand the market share
- As at 30 June 2010, our gross site and construction area under development was 13.48 million square meters and 22.83 million square meters, respectively

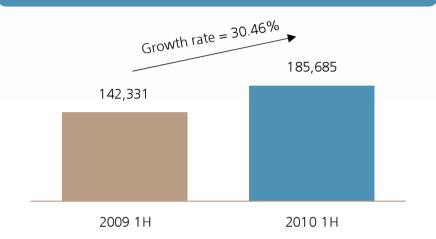




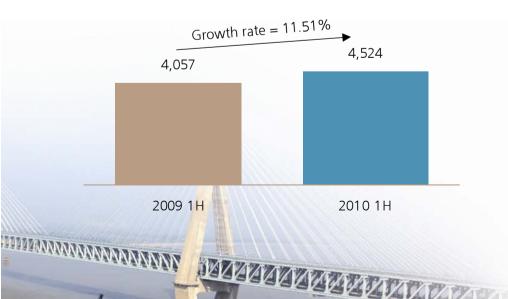


Summary of Income statement

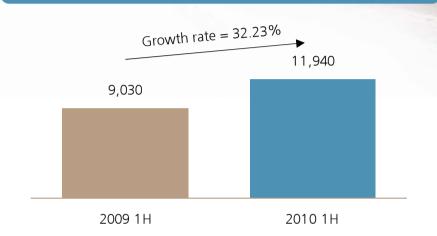
Revenue (RMB millions)



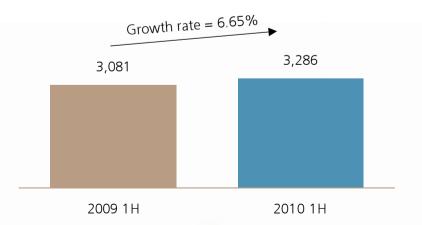
Profit before taxation (RMB millions)



Gross profit (RMB millions)



Profit attributable to equity holders of the company (RMB millions)

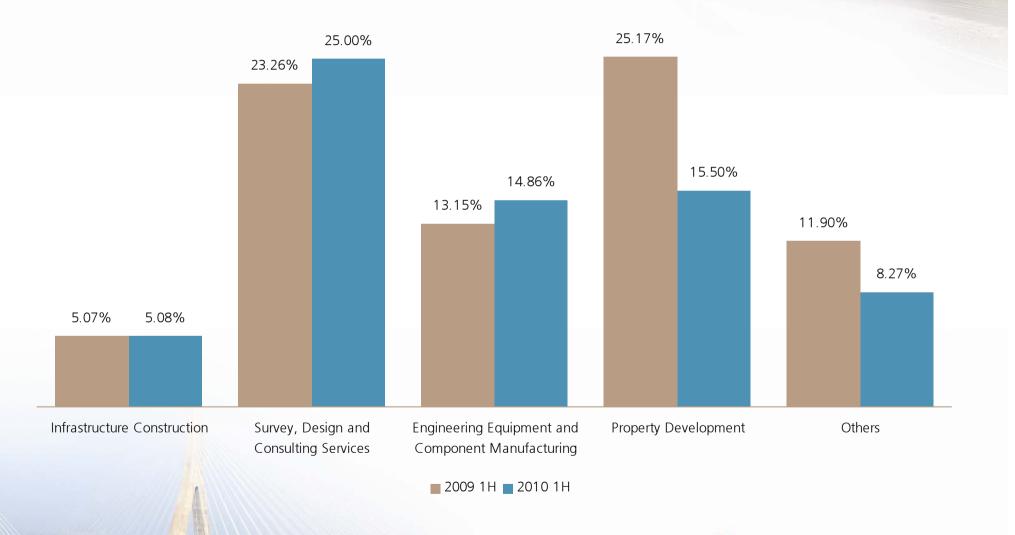




Gross margin by segment

Our gross margin in 2010 1H was 6.4%

AWAMMANAN BEZEZAZIONAN BARRANTAN BAR

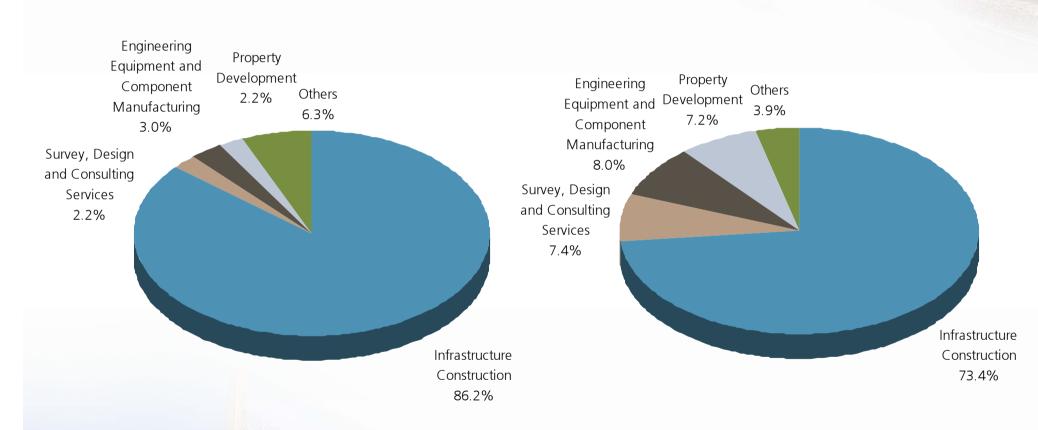




Contribution by segment

Segment Revenue





Note:. Segment revenue includes inter-segment revenue

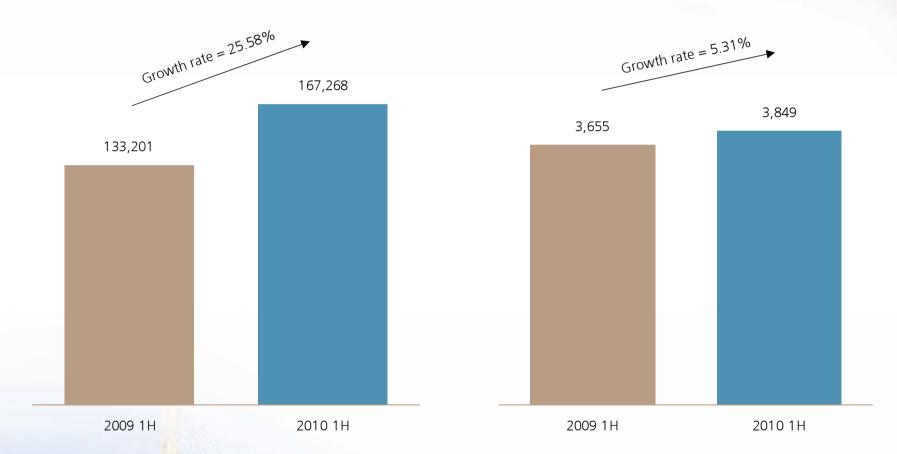
THE THE PARTY OF T



Segment revenue and results Infrastructure construction

Revenue¹ (RMB millions)

Segment result (RMB millions)



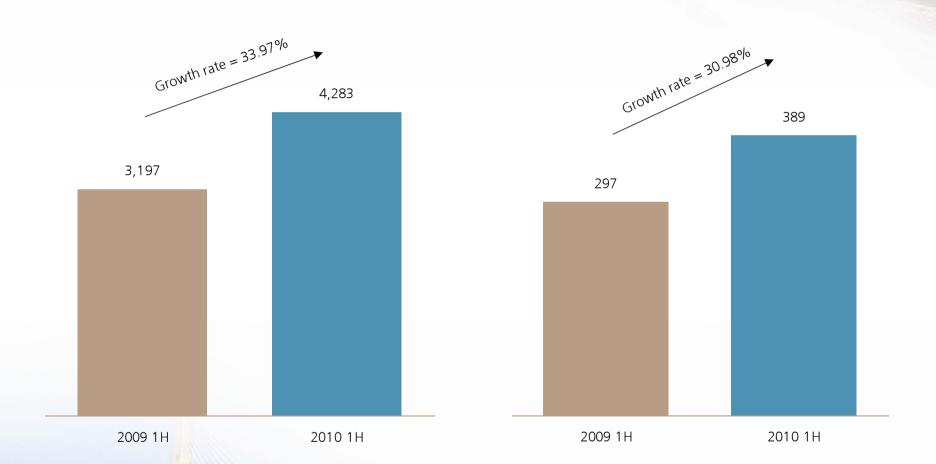
Note: 1. Segment revenue includes inter-segment revenue



Segment revenue and results Survey, design and consulting services

Revenue¹ (RMB millions)

Segment result (RMB millions)



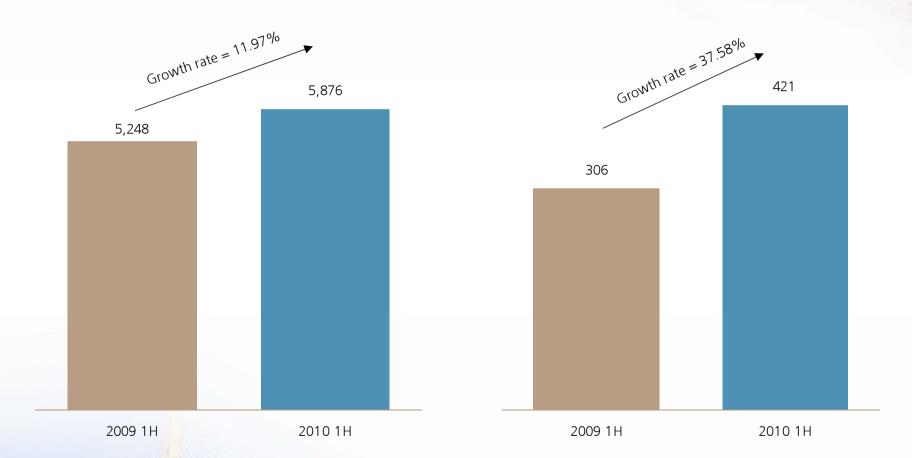
Note: 1. Segment revenue includes inter-segment revenue



Segment revenue and results Engineering equipment and component manufacturing

Revenue¹ (RMB millions)

Segment result (RMB millions)



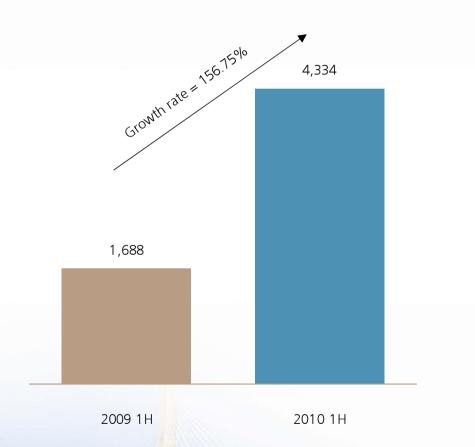
Note: 1. Segment revenue includes inter-segment revenue

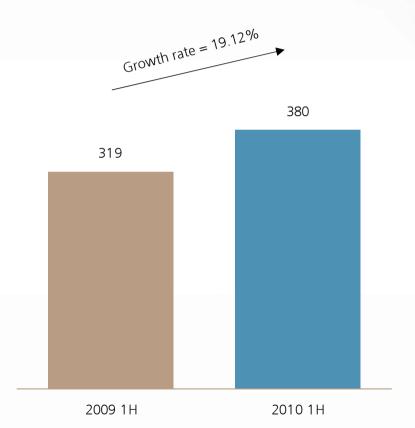


Segment revenue and results Property development

Revenue¹ (RMB millions)

Segment result (RMB millions)





Note: 1. Segment revenue includes inter-segment revenue

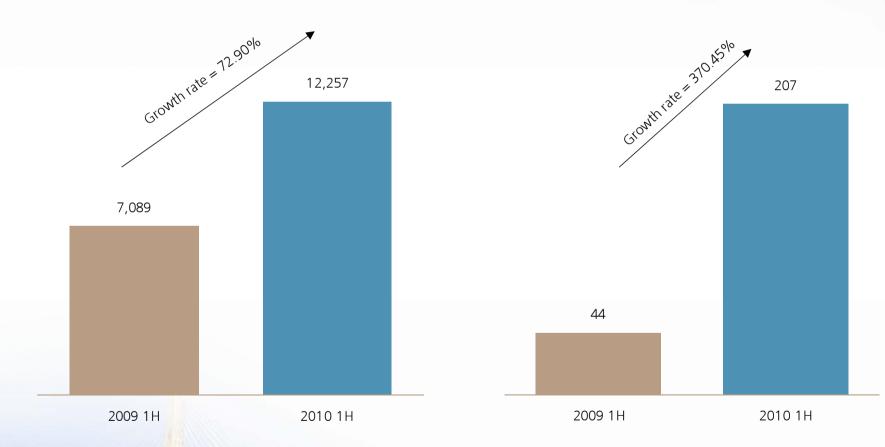
AWAMMAWAN SELECTION OF THE SELECTION OF



Segment revenue and results Others



Segment result (RMB millions)



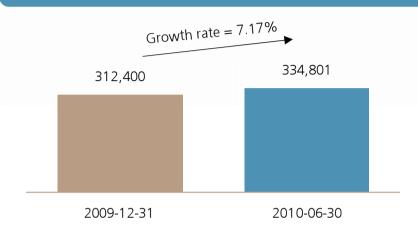
Note: 1. Segment revenue includes inter-segment revenue

AWAMMAWAN SELECTION OF THE SELECTION OF

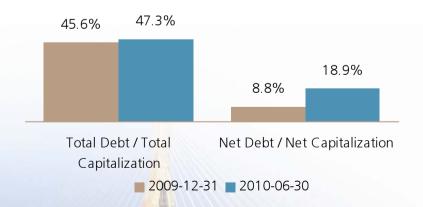


Summary of Balance sheet

Total asset (RMB millions)

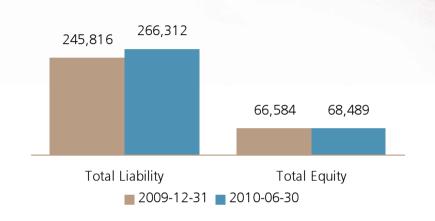


Debt/Capitalization

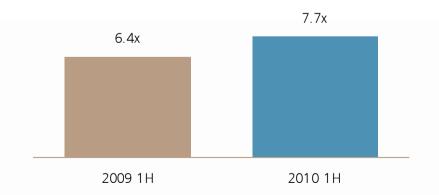


THE THE PARTY OF T

Total liability and total equity (RMB millions)



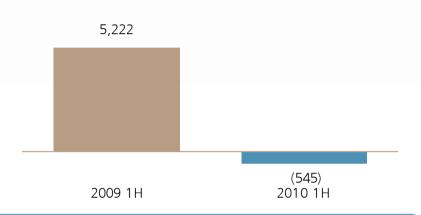
EBITDA/Interest expenses



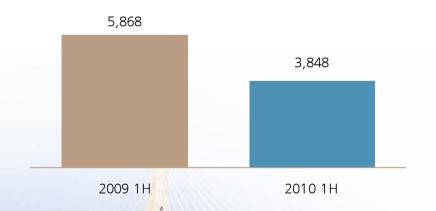


Summary of Cash flow statement

Cash Flow from Operating Activities



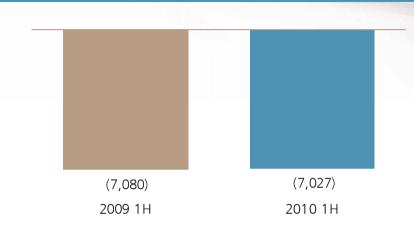
Cash Flow from Financing Activities



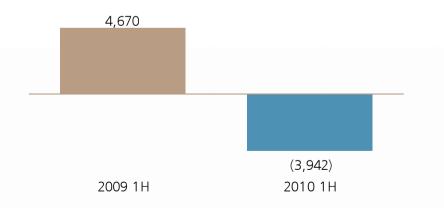
THE THE PARTY OF T

Note: Figures in RMB millions

Cash Flow from Investing Activities



Net Change in Cash and Cash Equivalent

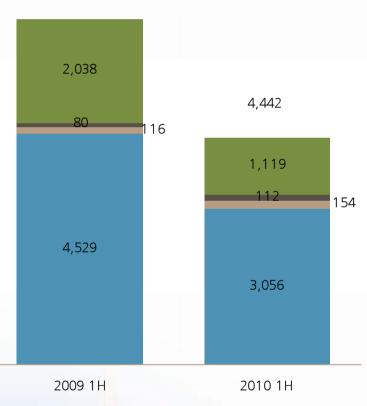




Capital expenditure

Capital expenditure (RMB millions)¹





- Property Development and Others
- Engineering Equipment and Component Manufaturing

- Survey, Design and Consulting Services
- Infrastructure Construction

Note: 1. Before elimination

Capital expenditure items

Infrastructure Construction

 Primarily for equipment purchases such as tunnel boring machines

Survey, Design and Consulting Services

 Primarily for large-scale information system equipment purchases

Engineering
Equipment and
Component
Manufacturing

 Primarily for the establishment of production bases

Property
Development
and Other
Business

 Primarily consists of expenditures on BOT and mining projects



Prospective outlook

Promote two major transformations to achieve second pioneering

Domestic and International

Three markets of railway, non-railway and overseas

More focus on the management of enterprise foundation

More focus on the development of main business

SALANA MANANA MANANA



5 core competitiveness

More focus on

More focus on

the improvement of

the innovation of system and mechanism

More focus on the quality of the Group's development









